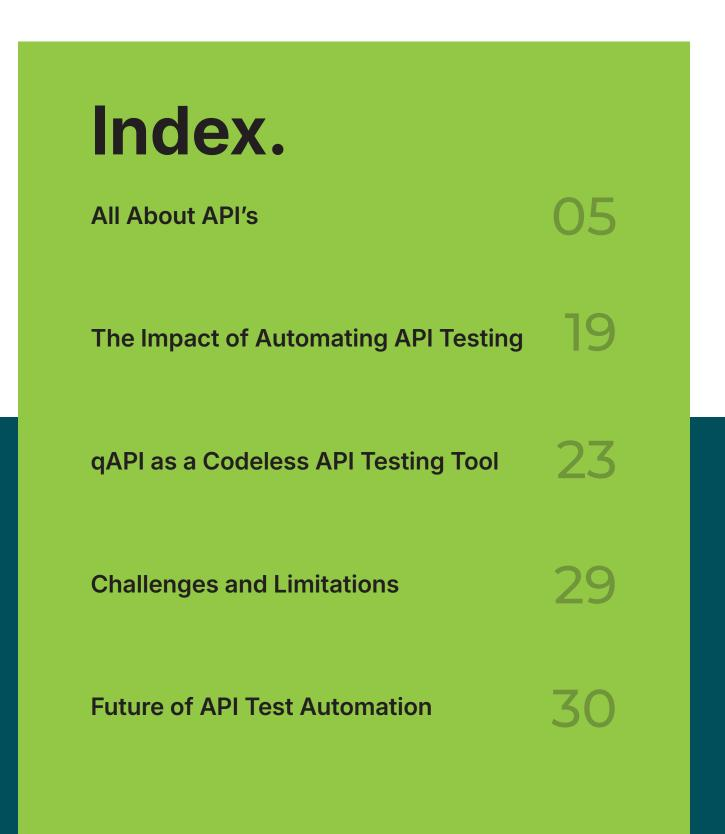




The Complete Guide to Codeless API Test Automation



Background

The world has always been challenging and changing its pace when it comes to technology adoption, digital businesses are strategically rethinking their approach on how they build and deliver software.

At the center of this evolution lies APIs (Application Programming Interface).

APIs were initially limited to technical domains, acting as basic interfaces to connect and communicate with other systems, such as terminals and printers. These early APIs were straightforward and localized, designed for internal functionality rather than broader integration.

However, their potential began to expand rapidly. APIs soon evolved to enable communication between applications across different systems, marking their transition from static tools to dynamic enablers of connectivity.

By the 2000s, as the internet gained widespread popularity and online applications became ubiquitous, companies began transitioning to the cloud. This shift empowered developers and teams to adopt an API-first approach, leveraging HTTP to provide access to machine-readable data in JSON or XML formats through web APIs.



APIs made it easy for companies to integrate their information systems with third-party services and CRMs as well as API-driven cloud platforms. It gave the developers an opportunity to create applications in environments and deploy multiple services. As API adoption grew their capabilities advanced even further. Fast forward to today, and APIs are now indispensable. Developers are now openly adopting an API-first development model, to build APIs at the core of their software strategies.



APIs are no longer just tools



they are business enablers, powering ecosystems, driving revenue, and enabling seamless user experiences. It has helped businesses to adapt quickly to changes, collaborate across platforms, and deliver better products to market faster.

API are here to stay 🔞

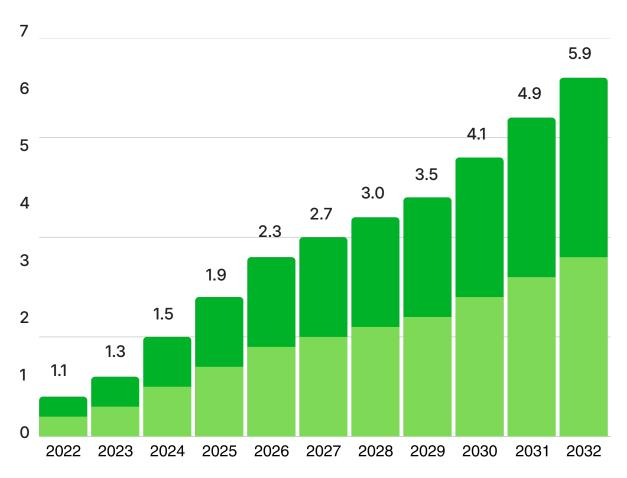


They are everywhere,

more we rely on APIs these systems closer we are to become more distributed. Every IT leader believes that APIs are the key to unlocking digital transformation initiatives.

Close to \$3 trillion is up for redistribution among technologies in ecosystems, with APIs at the core.

This clearly states the importance that API testing has across all critical parameters. We understand that APIs need to be protected and for that they need to test across all crucial parameters.



Size By Component, 2022 - 2032 (USD Billion)

According to Noname,

their API security product is utilized by 25% of Fortune 500 companies, protecting over 10 million critical APIs.

Market Dynamics and Driving Forces

- The Rise of Microservices and API-First Architecture: Microservices architecture relies on numerous APIs working in tandem. This drives the adoption of API testing.
- DevOps and CI/CD: Automated API testing fits seamlessly into CI/CD pipelines, enabling faster and more frequent releases.

- Increased API Usage: As companies become more API-centric, the necessity for API testing to ensure reliability and performance of such software has been on the rise.
- **Cloud-Native Adoption:** Cloud services are built on APIs, driving the demand for comprehensive API testing strategies.
- Growing Awareness: More organizations are recognizing API testing as a necessary step rather than optional, leading to its market growth.

Key Trends Shaping the API Testing Market



Automation: The biggest trend is the rise of automated API testing. Manual testing is no longer viable in fast-paced environments. Automated tools are designed to help teams to build fast and reliable automated tests.



Shift Left Testing: The move to shift testing early into the development cycle has led to a boost in API testing as a fundamental practice.



AI-Powered API Testing: Al and machine learning are increasingly used to automate test case generation and maintenance, optimizing API testing efforts, and finding patterns in bugs to proactively fix issues.



Security Integration: API testing is starting to incorporate security checks by default, moving away from ad-hoc or separate security tests. This is often seen as "shift left security"



Performance Testing: API testing increasingly includes performance and load testing to identify bottlenecks. This is very important as API usage is increasing and the capacity must be verified in advance.



API Contract Testing: Contract testing validates that API interactions adhere to an agreed-upon schema or contract, ensuring integrations are effective and functional.



Testing for GraphQL and gRPC: Beyond REST APIs, the market is seeing a growing demand for testing new and improved API technologies, like GraphQL, gRPC, and messaging protocols such as websockets.

Which takes us to an important question, what driving factors or trends have led the technological space to this point?

Exploring the Factors Behind the Growing Importance of APIs

1. Digital Transformation Initiatives

The market has openly embraced digital transformation, APIs have become essential for enabling seamless integration between applications, services, and data. Close to 70% of developers admitted to have increased their API usage in the last few years.

- Legacy Modernization: APIs helps organizations to integrate old systems with modern applications, extending their lifecycle while integrating advanced functionalities.
- Cross-Platform Consistency: Acting as a neutral space and provides similar user

experience across mobile, web, and all other devices, making it ideal for businesses trying to build unified digital presence.

 Sector-Specific Usage: For instance, in healthcare APIs can be used to share data securely among hospitals, insurers, and patients. The FHIR (Fast Healthcare Interoperability Resources) API standard provides efficient data exchange in compliance with regulations like HIPAA.



"According to data from the Federal Bureau of Investigation (FBI), during the pandemic, cybercrime increased by 400%"

2. Revenue Generation

Monetizingation through APIs is no longer sets limits to technology-driven companies. APIs now stand as a core business element across a wide range of industries.

- API as a Product (AaaP): Many companies are now investing ion their APIs as standaloneproducts, enabling third-party developers to innovate on their platforms. For example, Stripe's payment API has helped multiple businesses to implement secure payment systems, which drives growth and in turn profitability.
- Expansion Opportunities: APIs help in partnerships and integrations, such as embedding third-party tools or services, which create new revenue streams while enhancing customer security and satisfaction



- Healthcare: APIs have completely redefined the electronic health record (EHR) management and telemedicine industry by enabling interoperability between providers and platforms. During the COVID-19 pandemic, the 400% spike in healthcare API traffic clearly stating the impact in scalability, and the need for change.
- **Banking:** Open banking regulations in Europe (e.g., PSD2) and elsewhere are pushing banks to use APIs for services like account aggregation and payment initiation, as its's faster, good for innovation and competition.

3. Increased Developer Engagement and Collaboration

Developers are now dependent on APIs to accelerate software development and enhance user experiences.



- Saves Time: APIs allow developers to focus on building unique features rather than rein venting existing solutions. For instance, using Google Maps APIs for geolocationservices saves time and ensures reliability, because it has removed the dependency to build complex mapping and geolocation functionalities from scratch.
- Collaborative Environments: Platforms like GitHub or Slack provide APIs that enable

developers to integrate workflows or customize functionalities, building a sustainable ecosystem.

 Testing Support: With 90% of developers actively testing APIs, the focus is on maintaining high standards for reliability and performance, a much-needed failsafe for applications to be scalable.

4. Market Growth and Scalability

The rapid growth in API management markets is driven by:

Adoption of Microservices

Microservices architecture has become driving force enabling organizations to build scalable and independent service components. APIs here supports this infrastructure by facilitating seamless communication between microservices.

This approach will not only improve scalability but also accelerate development cycles by allowing teams to work on individual components independently.

IoT Integration

APIs are essential for IoT ecosystems, enabling communication between devices, sensors, and cloud platforms. For example, Amazon AWS IoT APIs support billions of daily device interactions, showcasing how APIs are critical for managing vast networks of connected devices.

As IoT adoption grows across industries like healthcare, manufacturing, and smart cities, we see the demand for API management solutions to increase as the need for securing efficient data exchange continues to rise.





- Artificial Intelligence and Machine Learning: APIs can efficiently support AI functionalities, like natural language processing or image recognition, accessible to developers without requiring deep expertise. Tools like OpenAI's GPT APIs is a good example to support this statement.
- Increased Mobile Application Usage: The rise in mobile applications is no surprise, which has led to increased application development and the need for APIs that enable seamless integration between apps and backend systems. Mobile app developers rely heavily on APIs to deliver real-time data access and personalized user experiences.

As mobile usage continues to grow globally, so will the demand for effective API management solutions will rise, to handle high traffic volumes while maintaining performance and security.





Why is API testing Important?

Managing and testing APIs presents unique challenges, particularly as businesses evolve and scale. Recent studies have identified several key challenges and best practices in the evolution and testing of APIs, specifically focused on avoiding common pitfalls in API management.

A significant issue arises in how API changes are communicated and implemented. Development teams often rely on informal channels, such as verbal meetings, instant messaging, or emails, to notify affected teams about API changes. This ad-hoc communication increases the likelihood of unnoticed breaking changes, which can disrupt the development systems and impact the user experience. Moreover, consumer teams that are hesitant or slow to migrate to newer API versions force providers to maintain outdated versions, resulting in growing technical debt and affecting API design over time.

To address these challenges, there are two schools of thought:

Automating the Impact Analysis of Source

Code Changes: By leveraging automated tools, development teams can analyze how changes to APIs affect consumer applications, ensuring potential issues are identified and mitigated early in the process.

Automating the Communication of API Changes:

Tools that notify affected teams about API updates in real-time can streamline the migration process and minimize disruptions.

While APIs have evolved from traditional SOAP protocols to modern options like GraphQL and gRPC, these challenges remain consistent across all API architectures.



Testing APIs is therefore crucial not only to validate their functionality but also to ensure that changes are seamlessly integrated, thereby avoiding breaking downstream systems, reducing technical debt, and supporting scalable,well-designed architectures.

When companies transition their testing needs onto a codeless testing platform, automation makes processes more accessible and impactful, by empowering teams to streamline their workflows, reduce costs, and improve reliability.

Here's how codeless API testing enhances the API testing process:

1. Faster Testing Cycles with Continuous Integration

Automated testing platforms ensure that API testing is seamlessly integrated into Continuous Integration/Continuous Deployment (CI/CD) pipelines. This integration allows APIs to be validated with every build or release, significantly accelerating testing cycles and preventing breaking changes from reaching production.



A report by GitLab highlighted that 89% of developers who use automated testing as part of their CI/CD workflows release faster and experience fewer post-deployment bugs than those relying solely on manual testing.

- Simplifies Test Creation: Codeless platforms enable tests to be created using intuitive interfaces without requiring coding skills, allowing non-technical team members to participate actively in the testing process.
- Pre-built Integrations: These platforms often come with pre-configured integrations for popular CI/CD tools like Jenkins, GitHub Actions, and Azure DevOps, simplifying setup and reducing complexity.

2. Improved Coverage Across API Types and Use Cases

APIs exist in various formats—REST, GraphQL, SOAP, gRPC—and serve multiple use cases, from authentication to data transfer. Ensuring comprehensive test coverage across these formats is a challenge that automation can effectively addresses.\ Automated testing tools can simulate real-world scenarios at scale to ensure APIs behave as expected under different conditions.

End-to-End Testing Capabilities: Codeless platforms provide the ability to test diverse API protocols within a single framework. For instance, Qyrus's qAPI platform supports testing for REST, SOAP, GraphQL, and other API types while offering detailed insights into performance, latency, and security vulnerabilities.





3. Reducing Technical Debt and Maintenance Overhead

Maintaining API test cases manually can become cumbersome, especially with frequent updates or changes in API versions. Automated testing tools ensure that tests adapt dynamically to changes, reducing technical debt and minimizing maintenance time.

- Self-Updating Tests: Many codeless platforms feature self-improving capabilities where test cases automatically adjust to minor changes in the API without requiring manual intervention.
- 4. Enhancing Collaboration and Accessibility Traditional automated testing often required extensive coding expertise, creating silos between development and quality assurance (QA) teams. Now, the codeless platforms eliminate these barriers by enabling crossfunctional collaboration.

A report by Forrester indicates that 56% of organizations see improved collaboration between teams when using codeless automation tools, as they allow both technical and non-technical stakeholders to contribute effectively to testing efforts.

5. Ensuring Security and Compliance APIs often handle sensitive data, making security testing a critical component of the overall testing process. Automated platforms can run vulnerability scans to ensure APIs complies with regulatory standards such as GDPR, HIPAA, or PCI-DSS.

- **Reusability:** Test cases can be reused across multiple projects or iterations, which minimizes redundancy and effort.
- Unified Dashboards: Provide real-time reporting and analytics accessible to all team members, ensuring better visibility into testing progress and outcomes.
- Simplified Workflows: Tools like qAPI offer intuitive workflows that empower developers, testers, and business analysts to work together seamlessly.



platforms have pre-built templates for testing common vulnerabilities such as SQL injection or authentication flaws.

- Audit Trails: Comprehensive logging and reporting capabilities help ensure compliance requirements are met and can be audited effectively.
- Built-in Security Tests: Many codeless

The Problems Associated with A Rapid Growth

Many organizations are still maintaining many old APIs due to business needslegacy applications. At the same time, many new APIs are gradually going online. Both statuses put forward higher requirements for API security. Focusing on old APIs' security protection and other issues. It is imperative that both old and new endpoints are properly tested to ensure proper functionality and ensure all data is secure. Currently, using tools can quickly build applications, which means that even inexperienced developers can deploy or integrate applications. This kind of agile development generally doesn't might not have strong security design or application integration guidance, and they even fail to consider security impacts fully and may expose application logic vulnerability.

For example, when designing and implementing extensions, improper constraints on resources or permissions may lead to denial-of-service attacks. Therefore, the increase in use of APIs has elevated the risk of user safety and privacy leakage, and APIs have gradually become the target of cyber attackers.

To give it a little perspective, here are list of shortcomings developers and QA teams face get when it comes API testing-

- Not authenticating API requests without proper authentication
- Threat level analysis
- Spending time and resources
- Resource dependencies (coding skills)
- Limitations in scaling operations
- Lack of real-time feedback and more

These challenges, inherent to manual testing, can be mitigated effectively with intelligent automated codeless testing tools. One of the greatest challenges affecting us is an API sprawl. As businesses increasingly rely on cloud services and digital integrations, they are often unaware of the full extent of their API landscape.

This rapid growth leads to the occurrence of shadow APIs, which are usually not documented and have a grey area. These shadow APIs create serious vulnerabilities or better known as sprawls, offering attackers a gateway and gain unauthorized access.

The data breach of April 2021 raised a lot of suspicions around API security. Identities of over 500 million Facebook users were publicly sold on the dark web, including the user's name, email address, phone number, and their home address. Securing these assets are the most basic and important aspect for any company. Many other situations have created carrier in information security management, and it is excellent to grasp secure asset information in all directions without blind spots. Ignored assets and broken ends will directly affect network security and even affect the emergency response to attacks.

Security is no longer optional when it comes to creating and deploying APIs. Organizations must prioritize API protection and invest in specialized tools and systems to address the unique challenges posed by API vulnerabilities.

Shadow/Unknown APIs



Let's look how manual testing stands against Codeless API testing tools.

Category	Codeless API Testing	Code-Based API Testing	
Learning Curve	Limited to no programming knowledge required.	Requires strong programming skills and familiarity with testing frameworks or languages.	
	User-friendly interface with drag- and-drop functionalities.	Steeper learning curve, especially for beginners or non-technical users.	
	Faster onboarding for non- technical teams.	Creates dependency on skilled developers and testers	
Speed and Efficiency	Rapid test creation and execution; supports parallel execution for quicker iterations.	Slower due to manual script writing and debugging processes.	
	Ideal for agile and fast-paced development cycles.	Slower at first but offers more control over test logic.	
Customization and Flexibility	Needs inputs for complex or highly customized test scenarios at start.	Highly customizable, enabling intricate test cases with specific conditions.	
	Best for all types of test cases.	Allows for integration with external libraries or systems.	
Maintenance	Easier to maintain with intuitive interfaces.	Time-consuming, especially with poorly documented scripts.	
	Updates require minimal effort and can be done easily.	Modifications need in-depth knowledge of the codebase.	

Category	Codeless API Testing	Code-Based API Testing	
Scalability	Suitable for small to medium- scale projects.	Well-suited for large-scale applications with complex testing needs.	
	Flexible models with pay-as-you- go structures	Easier integration with CI/CD pipelines for automation.	
	Supports cloud-based environments, allowing for easy scalability across devices	Limited scalability; often relies on on-site resources, making it harder to adapt to growing needs.	
Cost	Reduces the need for highly skilled developers, lowering costs.	Higher initial investment in developers and time.	
	Standard licensing fees for platforms will be applicable.	Open-source tools avoid licensing fees, but expertise costs can outweigh this benefit.	
Collaboration	Enables cross-functional collaboration among QA, developers, and business stakeholders.	Primarily developer-centric, limiting input from non-technical team members.	
	Non-technical members can easily contribute.	Test cases are less accessible to non-coders.	
	Allows for comprehensive coverage as multiple test cases can be created quickly	Coverage may vary based on tester skill level; manual testing can often lead to missed scenarios.	

Why is it important to make Codeless API testing your ally?

While codeless API testing offers transformative benefits, transitioning from manual efforts to automated solutions also introduces challenges that must be strategically addressed. **Early Detection of Defects:** APIs are the underlying logic of applications. Testing at the API layer enables detection of issues before they propagate to the UI, reducing costs and time-tomarket.

Why does Early Defect Detection Matter?

Software defects are often traced back to the foundational layers of an application, particularly within APIs—the core logic that is supposed to connect and drive modern systems.

Early detection delivers several key benefits:

- Cost Efficiency: Resolving defects at the API level is significantly less expensive than addressing them post-deployment.
- Accelerated Time-to-Market: Early identification and resolution streamline development workflows, reducing project delays.
- Enhanced Reliability: Validating the application foundation early ensures stability, minimizing risks in later stages of development.





The Impact of Proactive Defect Identification

Proactively identifying defects at early stages of development creates a ripple effect of benefits, including:

- Improved Product Quality: Early validation of application logic results in a more reliable and robust end product.
- Risk Mitigation: Detecting and resolving issues early reduces the likelihood of critical failures that can erode user trust and damage reputation.
- Resource Optimization: Addressing problems

during development minimizes the need for costly fixes and emergency interventions postlaunch.

- Improved Test Coverage: API testing can test various scenarios and edge cases that UI testing might overlook. This leads to comprehensive test coverage.
- Faster Time-to-Market: With API-first development and DevOps practices, API testing has moved earlier in the cycle, reducing overall time and costs.

Have you ever wondered how large tech companies like google and amazon have hundreds or thousands of deployments per day? This is only possible through automated API testing. While not everyone can build and maintain the talent to keep up with tech giants, you can get the same capabilities with a codeless API automation tool like qAPI

Cost-Effective Approach: Defects caught
early (during API testing) are far less expensive

to fix than those found later in the development process.

- Reliability: Ensuring APIs perform well under different loads is crucial. Performance and load testing of APIs guarantees consistent performance.
- Security: API vulnerabilities are serious security threats that can lead to data breaches. Security testing of APIs is paramount.

The impact of automating API Testing

1. Cost-Effectiveness and Team Collaboration

One of the most significant advantages of codeless API testing is its ability to democratize the testing process. By reducing the dependency on specialized technical expertise, by simply creating customized workflows and automating process you can reduces costs associated with training and hiring specialized resources. Additionally, reusable test components and visual interfaces allow teams to optimize their testing process, enhancing productivity while maintaining precision.

2. Handling Asynchronous Operations

APIs often involve asynchronous operations, where response times can vary unpredictably. This poses a significant challenge for manual testing, which struggles to accommodate such dynamic scenarios.

Automated tools can be trained to handle asynchronous testing, equipped with advanced metrics we can ensure that tests accurately simulate real-world use cases. This capability is crucial for validating APIs in distributed and time-sensitive systems.

3. Managing Test Data at Scale

Manual efforts often fall short in ensuring the availability of stable and representative test data. Automation mitigates this challenge by integrating mock data and leveraging dedicated test environments. These strategies can effectively help teams streamline testing, ensuring reliable results even in large-scale deployments.

4. Strengthening API Security

We have seen teams with traditional manual testing efforts often struggling to keep up the pace and solving errors at the same time. Automated tools help by speeding the process of running security tests, allowing teams to regularly update and refine their security measures.

This continuous loop of integration ensures that APIs remain resilient against potential breaches, safeguarding sensitive data and critical operations.

5. Simplifying API Versioning

With APIs evolving continuously, managing multiple versions and maintaining backward compatibility can become highly complex. Manual testing of different API versions as mentioned is resource-intensive and prone to oversight.

Automation simplifies this process by enabling teams to quickly run comprehensive tests across multiple versions. Tools with versioning support allow for seamless management of these complexities, ensuring that both legacy and updated APIs function as expected. Many businesses and testing teams are now embracing this shift, people are largely considering codeless testing solutions for all the right reasons.

6. Empowering QA Teams to Develop Independent Tests

In many traditional workflows, developers provide pre-written API tests to QA teams. These tests are often based on the developer's understanding of how the API should function, which can lead to a narrow scope and missed edge cases, inducing a bias in the test cases. Testers commonly refer to this as "happy-path testing," where only the expected functionality is validated. This approach lacks depth and fails to simulate real-world scenarios, leaving potential vulnerabilities undetected.

Codeless testing tools allow QA teams to break free from these constraints by designing independent tests that mimic real-world use cases. With intuitive drag-and-drop interfaces, testers can explore "what if" scenarios, inject edge cases, and validate error-handling mechanisms—tasks that are often neglected in developer-supplied test cases.

Example: A developer might share an API test case that validates successful user login. However, a QA tester using a codeless tool could expand this test case to include.

Scenarios such as:

- Incorrect password attempts leading to account lockout.
- Malformed login requests (e.g., missing fields or invalid JSON).
- Rate-limiting thresholds for multiple login attempts.

This flexibility eliminates the reliance on developer-defined boundaries and aligns with the tester's mindset of "breaking the system to make it better." Tools like qAPI or other platforms empower testers to experiment beyond the obvious, simulating real-world stresses and failures. Additionally, codeless testing platforms integrate with CI/CD pipelines, giving QA teams instant feedback on new builds. For instance, a tester can schedule regression tests to run automatically after every code commit, ensuring that newly introduced features don't compromise existing functionality. This makes the selection of the right codeless API testing tool a critical decision, as it directly impacts efficiency, collaboration, and test coverage within development pipelines.





Selecting the Right Codeless API Testing Tool

Feature	qAPI	Postman	Smartbear (ready API)	Insomnia
Ease of Use	Intuitive drag- and-drop test case designer with minimal setup required.	Creating test cases & maintaining them is difficult.	Powerful but has a steeper learning curve compared to codeless tools like qAPI.	Simple interface focused on API debugging rather than test automation.
Protocol Sup- port	HTTP, SOAP, REST , GraphQL and more.	Primarily REST, with limited support for other protocols.	Comprehensive protocol support, including REST, SOAP, and GraphQL.	Focused on REST and GraphQL APIs; limited protocol support compared to qAPI.

Feature	qAPI	Postman	Smartbear (ready API)	Insomnia
Dynamic Data Handling	Built-in data handling for parameterized tests and external data files.	Limited support for advanced dynamic data handling.	Excellent support for data-driven testing with external data sources like databases and files.	Basic support for variables and environment settings but limited data-driven testing options.
Performance Testing	Supports performance testing along with real- time traffic simulation.	Lacks dedicated performance testing capabilities.	Robust performance testing options but requires additional licensing.	Does not offer built-in performance testing capabilities.
End-to-End Testing	Offers complete end-to-end API testing solutions, including functional, performance, and security testing.	Focused primarily on functional testing; lacks end-to-end capabilities.	Comprehensive end-to-end testing for functional, performance, and security.	Designed primarily for manual testing and debugging rather than comprehensive end-to- end solutions.
Integration with CI/CD	Seamless CI/CD integrations with Jenkins, GitHub Actions, and Azure DevOps.	Cl integrations for automated testing are difficult to configure.	Supports CI/ CD pipelines, but configuration is more manual compared to qAPI.	Limited CI/CD support; mostly used for manual workflows.
Cost-Effective- ness	Free plans available with scalable pricing options and high ROI.	Free basic version, but paid tiers for advanced features.	Requires enterprise- level budgets; not ideal for small to mid-sized teams.	Free and open-source, but limited features for advanced testing needs.
API Types Sup- ported	Supports all kinds of APIs, including REST, SOAP, GraphQL, and more.	Primarily focused on REST APIs.	REST and SOAP supported but limited compared to qAPI.	Supports REST and GraphQL APIs but lacks versatility beyond these.

as a Codeless API Testing Tool

qAPI is designed to simplify and enhance API testing for QA teams, developers, and cross-functional teams. By offering intuitive, powerful features, it addresses modern testing demands and eliminates the need for deep technical expertise. Here's a closer look at how qAPI stands out:

1. Multi-Environment Support for Seamless Testing

Modern APIs are deployed across multiple environments—staging, QA, production, and more.

Testing the same API across these environments can be challenging. With qAPI, users can easily configure and manage environment variables. This enables users to configure endpoints such that at runtime, a user can choose which environment they want to test the endpoint against.

Example: A tester can run the same login endpoint on a staging environment to validate functionality and on production to check for data accuracy, ensuring consistency across deployments.

2. Increased Test Coverage with Parameterized Tests

One of the most common challenges in API testing is ensuring coverage across diverse scenarios. qAPI allows users to create

parameterization, enabling a single endpoint to be tested across multiple scenarios, both positive and negative

Example: Imagine testing a payment API. With parameterized tests, users can validate scenarios such as successful transactions, failed transactions due to insufficient funds, and invalid card details—all from a single test suite.

3. Comparative Analysis with Downloadable Report

Every test execution in qAPI is saved, and results can be compared across environments and releases.

This feature allows users to track changes in API performance as applications evolve and isolate changes to specific environments or releases. The downloadable reports also serve as a vital resource for debugging and stakeholder presentations

Example: A QA team can compare the response of one endpoint across environments or across different releases.

This allows testers and developers to easily identify and isolate any changes, providing functional testing insights to developers and testers.

4. Effortless Transition from Functional to Performance Testing

qAPI makes it incredibly simple to turn a functional API test into a performance test, which is run from the cloud to validate the performance of your endpoints under real-world conditions. This feature is available for free, making it an excellent starting point for users new to API testing

Example: A tester can take a single functional API test and perform data-driven load testing by simulating 1,000 concurrent requests from the cloud, identifying potential bottlenecks without writing any code.

5. Robust Integration Capabilitie

qAPI seamlessly integrates with popular development and CI/CD tools, enabling automated testing at every stage of the development lifecycle.

Example: Integrating qAPI allows a QA team to automatically trigger tests after every codecommit or deployment to a new environment, ensuring that APIs are continuously validated without manual intervention.

6. AI-Powered Test Creation with qAPI Bot

qAPI leverages machine learning to offer an Aldriven testing assistant. The qAPI bot can define and generate test cases automatically, saving users valuable time and ensuring comprehensive coverage. **Example:** A QA team can compare the response of one endpoint across environments or across different releases. This allows testers and developers to easily identify and isolate any changes, providing actionable insights to developers and testers

7. API Process testing for end-toend validation

API Process testing allows testers and developers to build end to end API test cases that validate communication across different systems. This allows teams to validate entire business processes without having to wait for the UI to be developed.

Example: an e-commerce firm can test a product order workflow and ensure that their systems are properly integrated with 3rd party services such as payment providers, transportation services, and fulfilment centers.

8. API Mocks

qAPI enables testers to mock APIs that are either still under development or managed by a 3rd party that does not provide the ability to test endpoints. When combined with API process testing, developers and testers can validate the functionality of their endpoints in relation to larger systems.

Example: A fulfillment center only has live endpoints that will actually process an order – testers and developers can mock this service using qAPI Mocks and validate the functionality of their application integrating with this service on their own.

Step-by-Step Guide to Transitioning to Codeless Automation

Step 1: Assess Your Current Testing Process

• Evaluate Existing Tests: Identify repetitive, time-consuming manual or coded tests that are prone to human error. These are the ideal candidates for codeless automation.

Example: A tester can run the same login endpoint on a staging environment to validate functionality and on production to check for data accuracy, ensuring consistency across deployments.

- Determine Test Coverage: Focus on critical APIs first. This involves factoring in the impact it has on the product and the time slippage. Start with those that are customer-facing or businesscritical, as their failure would have significant consequences.
- Involve Stakeholders: Collaborate with developers, QA engineers, and business analysts to align automation goals with broader team objectives.

Example: A business analyst might highlight an API crucial for financial transactions, ensuring its testing receives priority so that there will not be a blind spot during peak hours.

Step 2: Choose the Right Codeless Testing Tool

• Evaluate Tools: Compare leading options like

qAPI, Postman, Katalon Studio, and SmartBear. Prioritize features such as ease of use, scalability, and support for complex scenarios.

 Why qAPI? It supports parameterized tests, has multi-environment capabilities, and and most importantly end-to-end API testing, through a simple codeless interface.

Example: A fulfillment center only has live endpoints that will actually process an order – testers and developers can mock this service using qAPI Mocks and validate the functionality of their application integrating with this service on their own

- Scalability: Choose a tool that can grow with your API landscape, handling increased endpoints, environments, and workflows.
- Integration Capabilities: Ensure compatibility with CI/CD pipelines (e.g., Jenkins, GitLab) and monitoring platforms (e.g., Datadog).

Example: Integrating qAPI does not require any additional integrations, and ensures tests run automatically after every build.



Step 3: Migrate Existing Tests to Codeless Automation

- Import Existing Tests: Use migration features in tools like Postman (collection export) or Smartbear's swagger documentation to import and seamlessly create tests in to qAPI.
- Recreate Manual Tests: Use visual interfaces or Al-driven features to replicate manual test cases.
- Validate Migrated Tests: Execute migrated tests in parallel with original ones to ensure accuracy.
- Involve Stakeholders: Collaborate with developers, QA engineers, and business analysts to align automation goals with broader team objectives.

Example: A business analyst might highlight an API crucial for financial transactions, ensuring its testing receives priority so that there will not be a blind spot during peak hours.

Step 4: Train Your Team

- Provide Training: Conduct workshops to familiarize technical and non-technical members with the codeless platform.
- Encourage Collaboration: Foster collaboration by enabling non-developers to create tests while developers refine them.

Example: A QA engineer can design tests, and a developer can review assertions for accuracy.

Create Detailed Documentation: CBuild an
internal knowledge base with best practices and

troubleshooting guides to minimize hurdles, which testers can refer to without having to rely on customer support.

Step 5: Integrate with CI/CD Pipelines

- Set Up Automation Triggers: Configure tools like qAPI to execute tests at every commit, build, deployment, or scheduled interval.
- Monitor Test Results: Use detailed dashboards to review test outcomes, identify trends, and pinpoint issues. Example: If a staging test fails due to any open-ended error, it can be flagged and addressed before production.
- Enable Notifications: Use integrations with Slack, email, or monitoring tools to notify teams of failures immediately.

Step 6: Maintain and Optimize Tests

- **Regularly Review Tests:** Update test cases as APIs evolve to ensure coverage remains relevant
- Leverage AI/ML Features: Use AI-driven features like auto-healing to maintain tests automatically when API schemas change.
- Reuse Test Components: Save common workflows (e.g., authentication, data setup) as reusable modules to reduce duplication.

Example: Create a reusable "login" test step to simplify tests requiring authentication.

Best Practices for Setting Up and Maintaining Codeless Test Environments

1. Start Small and Scale Gradually

Modern Launching a large-scale automation initiative without proper preparation can affect teams and tools, leading to inefficiencies, errors, and wasted resources. Begin with a pilot project targeting critical APIs. Validate the codeless tool's effectiveness before expanding to less critical areas.

Evaluate metrics like test coverage, execution time, defect detection rates, and team productivity to assess the tool's performance.

Example: A retail platform provider may start by automating API tests for their checkout workflow, ensuring that payment processing and order confirmation APIs are thoroughly tested before expanding to inventory or user profile services.

2. Standardize Test Design

Maintain consistent naming conventions, folder structures, and documentation.

- Use proper naming conventions: Make tests easily identifiable by naming them based on functionality and environment (e.g., qAPI-Prod, Cart-QA, or Search-Staging).
- Create standardized folder structures: Group tests by module (e.g., Auth, Order, Search) or release versions to keep them organized and accessible.

- Document test scenarios: Clearly state the input parameters, expected outcomes, and dependencies for each test case.
 Example: For an API handling user registration, create separate, well-documented test cases for:
- **Positive flows:** Valid data inputs (e.g., correct email and password).
- **Negative flows:** Missing or invalid data (e.g., empty fields, incorrect formats).
- Edge cases: Extreme input sizes or unusual scenarios (e.g., 100-character email addresses).

3. Leverage Version Control

Integrate the tool with Git to track changes to test scripts. Use branching to manage environment-specific updates.

- Integrate with version control systems: Use tools like Git to track changes to test scripts and maintain a history of updates.
- Use branching strategies: Manage environment-specific updates by maintaining separate branches for development, staging, and production.
- Enable collaborative workflows: Allow multiple team members to work on test scripts simultaneously, merging updates only after review.

Example: When a new API version (e.g., v2) is released, create a separate branch to test the new endpoints while maintaining stability for existing production tests on the main branch.

This reduces the risk of additional bugs, improves collaboration, and gives the needed speed for API management and deployment.

4. Monitor Test Performance

As test suites grow, poorly optimized tests can slow down pipelines, delay releases, and increase costs. Monitoring test performance ensures efficiency and identifies areas for improvement.

- Analyze execution times: Use built-in dashboards or integrate with observability platforms like Grafana or Datadog to track test performance.
- **Optimize slow or redundant tests:** Replace resource-heavy sequential tests with parallel executions or refactor redundant test cases.

Example: A payment API test with multiple currency scenarios might be restructured to execute in parallel, reducing overall runtime by 50%.

Implement alerts: Set up notifications for tests
that consistently fail, indicating issues with the
API or test design.



5. Foster Team Collaboration

Involve all stakeholders in the test creation process, leveraging shared repositories and collaboration features. Codeless tools empower cross-functional teams to participate in test creation, reducing bottlenecks and improving test coverage. Collaboration ensures that tests reflect both technical and business requirements.

- Involve cross-functional teams: Engage developers, QA engineers, and business analysts in test design to ensure coverage of technical, functional, and business perspectives.
- Use shared repositories: Centralize test cases in a shared repository, making them accessible to all stakeholders.
- Leverage collaboration features: Use tools with built-in features like comments, change tracking, and real-time updates to streamline communication.

Example: A QA engineer identifies a new negative test scenario for a login API and quickly adds it using the drag-and-drop interface. The developer reviews and refines it directly within the tool.

• **Conduct regular workshops:** Train team members on the tool's features and workflows to ensure everyone is proficient and aligned.

Challenges and Limitations

• Highly Complex Test Logic:

Codeless tools often struggle with tests that involve intricate logic, such as dynamic data generation or advanced branching scenarios. For example, validating multi-step OAuth workflows with token refresh logic can be challenging because these scenarios require detailed control over the test flow and state management, which may exceed the capabilities of codeless automation tools.

Solution: qAPI enables users to have prerequisite APIs that simplify the ability for functionaltests to utilize token-based authentication

• Performance and Load Testing:

Codeless automation tools are typically more suited for functional testing rather than highscale performance simulations. Performance testing APIs under conditions like millions of concurrent requests demands a level of scripting and customization that codeless tools may not provide. For instance, simulating heavy user traffic to evaluate response times is often left out from the scope of codeless solutions.

Legacy or Proprietary Systems:

Codeless tools may lack support for older technologies like SOAP or proprietary protocols.

Advanced Debugging Needs:

In scenarios where detailed debugging of complex intermittent issues is required, codeless automation may fall short. For example, diagnosing race conditions in asynchronous API responses often requires manual inputs and sophisticated debugging techniques that are not easily replicated in a codeless environment. The lack of control can affect effective troubleshooting protocols.

Custom Reporting Requirements:

Tools with rigid reporting formats may not align with specific compliance needs. For example, generating audit-ready API reports for GDPR compliance requires detailed documentation and traceability that some codeless solutions might not support adequately. This limitation can pose challenges for organizations needing to meet regulatory standards



Future of API Test Automation

Increased Adoption of GraphQL

GraphQL offers a flexible alternative to REST APIs by enabling clients to query only the data they need, reducing over-fetching and underfetching issues common in REST. Developers appreciate the single endpoint architecture of GraphQL, which simplifies versioning and reduces network calls.

For example, when building APIs for applications with diverse client needs (e.g., mobile, web, IoT), GraphQL allows each client to request tailored data structures. Libraries such as **Apollo Server** and **Hasura** are popular for building scalable **GraphQL** services.

Event-Driven APIs


Event-driven architectures (EDAs) enable realtime data processing and communication by triggering actions based on specific events. Unlike traditional request-response models, event-driven APIs use patterns such as **Webhooks, WebSockets,** and **Server-Sent Events (SSE)** to push updates to clients as they occur. Developers can use platforms like **Apache Kafka** and **AWS EventBridge** to build scalable event-driven systems

• Serverless APIs

Serverless computing allows developers to deploy APIs without managing servers, providing scalability and cost efficiency. Platforms like AWS Lambda, Azure Functions, and Google Cloud Functions enable developers to create serverless APIs that scale automatically based on traffic. For instance, an e-commerce application can use serverless APIs to handle traffic spikes during sales events without preprovisioning resources.

Blockchain APIs

Blockchain technology is expanding its reach into mainstream software development, with APIs providing access to decentralized systems. Developers can use blockchain APIs from platforms like **Ethereum, Hyperledger,** and **Polkadot** to interact with smart contracts, manage tokens, or verify transactions.



About Us

qAPI, part of Qyrus, is a leading codeless API testing platform that specializes in delivering advanced cloudbased testing solutions. We help businesses with innovative tools and services designed to streamline API testing, ensure reliability, and enhance application performance. Trusted by financial institutions, logistics companies, and many more worldwide, we help organizations create products and APIs they can depend on for seamless performance and integration.

To learn more about our products and services, visit us at gyrus.com/qapi



Contact Us

+004 02154 15859 Qyrus INC, 1 S Wacker Dr, Suite 3150, Chicago, IL, 60606 USA www.qyrus.com/qapi